

WARDROBE CATALOGUE





Putting together your perfect wardrobe

Here at Baker Bespoke we want to provide you with the best possible service to create your perfect bespoke wardrobe at an affordable price.

Baker Bespoke is a small local Bristol business specialising in wardrobes, kitchens and fitted furniture. This catalogue has been created to help you decide what style is right for your home and what design suits your storage needs best.

Unlike other larger companies all of the products shown are made specifically to fit your room. If there is something you can't find in the catalogue that you have seen elsewhere please feel free to send over a picture and we will try our best to match it for you.

Each of the steps listed on the next page are designed to help you build your perfect wardrobe. If you have any questions along the way feel free to call Mark on 07301041386 and I will be more than happy to help.

Before you start working your way through each step of the catalogue, you may want to get some inspiration by checking out our Instagram @bakerbespoke to see some of our previous work.



Contents

Step 1 • Pick a style	5 - 12
Step 2 • Pick your exterior design	13 - 17
Step 3 • Pick your finish	18 - 20
Step 4 • Pick your interior design	21 - 25
Step 5 • Pick your handles	26 - 34
Step 6 • Pick your extras	35 - 39

Contact

web • baker-bespoke.com

tel • 07301 041 386

email • mark@baker-bespoke.com





Picking your wardrobe



STEP 1 Pick a Style

There is an extensive range of wardrobe doors to create a variety of styles; from modern, traditional or contemporary, there's something for everyone.



STEP 2

Pick Your Exterior Design

There are a few types of layout along with some additional features which can change the look of your wardrobe. Here we show you some examples and explain which features tend to work best in different size rooms.



STEP 3

Pick a Finish

A full range of nearly 40 colours and finishes available. You will need to select a finish for the exterior of your project and also the interior. The available colours and finishes for each of these are shown in the corresponding sections.



STEP 4

Pick Your Interior Design

When it comes to wardrobe interiors the possibilities are endless! We've put together some of our most popular interiors to help give you a bit of inspiration. Pick an interior that works best for your needs and if there's any additions or alterations you'd like to make to them just let us know and we will try our best to accommodate.



STEP 5

Pick Your Handles

We stock a small range of quality handles which can be used to create many different looks. However, if you cant find exactly what you're looking for here we are more than happy for you to source your own handles and we can fit them for you!



STEP 6

Pick Your Extras

A full range of extras are available to help complete your perfect wardrobe, including mirrors, lighting and bespoke matching bedroom furniture.



STEP 1 PICK A STYLE



Door choices • Classic traditional





Made to

measure





Angled doors available



Any colour M






Made in Britain

Door choices • Integrated handle











Made to

measure

Glazed doors



Angled doors



Any colour




Made in



guarantee

Door choices • Modern contemporary



In Frame Slab Left : Tall door Below : Drawer Bottom : Door







Made to measure



Glazed doors available



Angled doors



Any colour any style



Made in Britain



Door choices • Panel doors





Made to measure



Glazed doors available



Angled doors available



Any colour any style



Made in Britain



Six year guarantee

Door choices • Panel doors



Harrington

Left : Tall door Below : Drawer Bottom : Door



Harvard

Left : Tall door
Below : Drawer
Bottom : Door





Left : Tall door Below : Drawer Bottom : Door



Shaker

Left : Tall door Below : Drawer Bottom : Door





measure

Glazed doors









lazed doors Angled doors Any colour available available any style

ur Made in e Britain

guarantee

Door choices • Panel doors









Glazed doors available





Any colour any style



Made in



guarantee

Mirrors

Glazed doors





We have a range of glazing options for most of our doors where mirror panels can be included in the front of the door. Please let us know if you are interested in this.

Designer fretted doors



Cairo Cross



Cairo Traitional Cross



Cairo Circle



Cairo Traitional Circle



Four Elegant styles. Available in all colours. Glazed or un-glazed. Bespoke sizes.



STEP 2

PICK YOUR EXTERIOR DESIGN



Door Layout

Full length doors



- Our most common installation for average ceiling heights
- Most cost effective design
- For rooms with a ceiling height of up to 2560mm max

Full length door with top box



- Most commonly used in rooms with high ceilings of 2550mm and above
- Allows separate area for storage

Linen press drawer fronts



- For use in designs where drawers are included
- Allows easier access to drawers
- Provides deeper drawers
- Creates different aesthetic to your wardrobe

Top box and Linen press drawer fronts



- Most commonly used in rooms with high ceilings of 2550mm and above
- Allows separate area for storage
- For use in designs where drawers are included
- Allows easier access to drawers
- Provides deeper drawers
- Creates different aesthetic to your wardrobe

Face Frame Style

Face frame refers to the panels which sit around the doors of your wardrobe, we offer two different options of which will change the look of your wardrobe.

Flush frame





- Our most popular style
- Perfect if you want to get that complete floor to ceiling look
- Fitted with our wardrobes as standard at no extra cost
- Suited to all ceiling heights
- Allows maximum space within your wardrobe
- Matches well with all door styles and room layouts

Cornice and Skirting detail





- Suited more to ceiling heights of above 2400mm
- Additional cost to add to the wardrobe
- Lends itself particularly well to traditional and panel door styles
- Well suited to properties with traditional features such as
- 2 different styles of cornice and skirting available
- Wardrobe stops below the line of the ceiling once fitted

Cornice profiles available:



• Contemporary cornice



• Traditional cornice

Skirting profiles available:




• OG plinth



• Pencil rounded plinth



STEP 3 PICK YOUR FINISH



Finish Choices

We offer a variety of different vacuum formed finishes that come in various different colours and textures.

You are able to select a finish for both the exterior and interior of your wardrobes from the colours shown below.

If there's a specific colour you are looking for and you cannot find it here, please let us know and we will try our best to find a match for you.

Exterior finishes availablle:

MATT




GLOSS FINISHES



OAK EFFECT FINISHES






WOODGRAIN EFFECT



Interior finishes available:





STEP 4

PICK YOUR INTERIOR DESIGN



Pick your internal design

There are many possibilities when it comes to designing your internal wardrobe layout. These are some examples of the most popular interior cabinets we fit on a regular basis. The majority of these can be made into a one or two door cabinet, however those with a * next to them are only available in a two door cabinet. We can adjust all these interiors to suit your specific needs so if you'd like to make any adjustments or add any extras just let us know.

































*CAB 12









CAB 16



*CAB 17







CAB 20 Linen press drawers





CAB 19



*CAB 21



CAB 23



STEP 5

PICK YOUR HANDLES



Handle choices

We offer a small range of quality handles to suit a range of styles. If you're looking for something slightly different we are more than happy for you to source your own handles and we can fit them.

Monmouth range











Copper



Brushed Nickel



Satin Brass



Matt Black



Chrome



Copper

Style	Size
Monmouth knob	32mm, 38mm
Monmouth cup	64mm
Monmouth square cup	64mm
Monmouth handle	193mm, 232mm

Banbury range










Satin Brass



Chrome

Style	Size
Banbury handle	128mm
Banbury knob	32mm

Deco range









Satin Brass



Anthracite

Style	Size
Deco knob-backplate	120mm, 96mm
Deco bar	128mm, 192mm
Deco knob	30mm
Deco pull	64mm
Deco lines pull	64mm
Deco lines cup	64mm

Slim D Handle



Finishes available:



Style	Size
Slim D handle	188mm, 220mm

Ball knob










Style	Size
Ball knob	32mm

Signature range





Style	Size
Knurled/lines pull handle	C320mm, C128mm, C224mm, C160mm
Knurled/lines knob	D18mm
Knurled/lines T-bar knob	L50mm
Knurled/lines radio knob	D35mm

Manor collection





















Antique Brass


Inox

Gold

Matt Black

Style	Size
Manor bar	L182, L246
Manor with Backplate	L190, L254
Manor T	L54mm
Manor Round	D30mm

Wood collection



Style	Size
Circum knob	D48mm, D33mm



Style	Size
Crossing handle	L328, L168
Crossing T-knob	L50mm
Join handle	400mm, 240mm
Join T-bar	80mm

We also supply...



Click the logo to go to the website and see their ranges.



STEP 6 PICK YOUR EXTRAS



Interior extras


You can add any of these interior features to you wardrobe design at an additional cost depending on the size of your wardrobe, please enquire for further details.




Safe Drawer (to suite 600mm unit)



Jewellery tray



Pull down hanging rail



Trouser rail pullout



Internal mirror



Lighting

We've got a variety of lighting options available to suit all your wardrobe designs. Below are our range of both battery powered and 24V lighting.

Strip Lighting

We offer a range of premium 24v strip lighting which can be sensor or switch activated to create a stunning effect on your project.





Wireless sensor activated spotlights

USB Chargeable, sensor activated spot lights, perfect for where you don't have power but still want the addition of lighting.

Additional Furniture

We are able to create a full range of additional furniture to match your chosen wardrobe, these can be made fitted or freestanding and are fully bespoke in size. Please ask for more detail.





You can find some more examples of wardrobes on Instagram



